senseca

Produktinformation

Flow-Through Vessel DFG70



- For the installation of up to 3 electrochemical transducers with an installation length of 120 mm and
- PG 13,5 process connection
- 2 side connections with G1/2 thread
- Flow direction reversible by reinserting the filling tube
- Suitable for wall mounting
- Stainless Steel mounting screws included
- Stable, durable construction made of polycarbonate
- PC (container) and PVC-U (connector block)

Characteristics

Flow-Through Vessel DFG70 is used for the installation of electrochemical transducers (e.g. ph and redox electrodes, glass conductivity sensors, compensation thermometers etc.) with PG13,5-screw-in thread and an installation length of 120 mm. It protects the built-in sensors from breakage and ensures a correct flow of the sensor to prevent measurement errors. Up to 3 transducers can be installed. Unneeded openings are sealed with sealing plugs (2 pieces included). The flow vessel is mounted inline or in a bypass.

Technical data

Container : PC Polycarbonate, crystal clear,

color less, 250ml

Connector block : PVC-U with mounting holes for

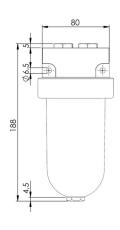
6 mm-screw

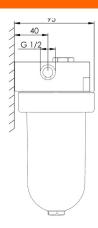
O-Ring seals : EPDM Operating temperature : 0..60 °C

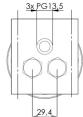
Operating pressure : 6 bar at 20°C; 0,2 bar at 60°C : 2x female G1/2 thread, sidewise Sensor connection : 3x female PG13,5 thread, topwise

(2 with sealing plugs)

Dimensions







Ordering code

Flow-Through Vessel: DFG

1.		2.		3.		4.		5.		6.
70	-	1]-	1] -	1	-	1] -[

1.	Туре						
	70	Measuring vessel D=70mm					
2.	Connection thread						
	1	G1/2 thread from the left and the right					
3.	Process connection						
	1	3x PG 13,5					
4.	Material connector block						
	1	PVC-U					
5.	Material container						
	1	PC Polycarbonate, crystal clear, colorless					
6.	Optionen						
	00	without option					

pi-ma-DFG70_e V1.00-02